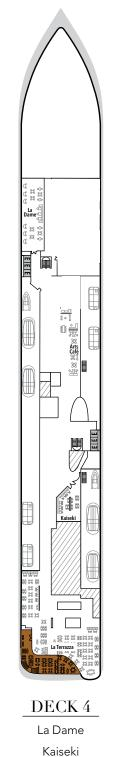
# SILVER RAY – Deck Plans

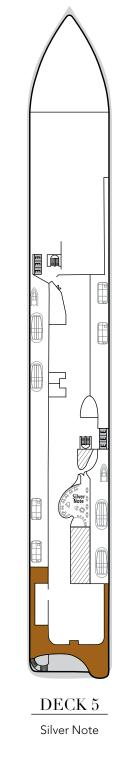
Lu Ī 0000 S.A.L.T. Kitcher 608

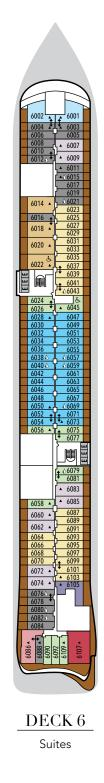
DECK 3


Atlantide


S.A.L.T. Kitchen



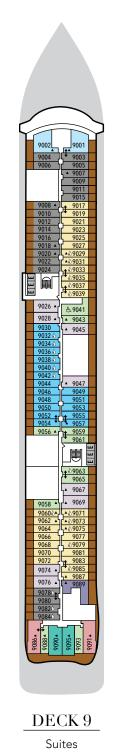









Suites







La Terrazza



### **SUITE CATEGORIES**

Otium Suite	
Owner's Suite	
Grand Suite	
Master Suite	
Signature Suite	
Silver Suite	
Junior Grand Suite	
Premium Medallion Suite	
Medallion Suite	
Premium Veranda Suite	
Deluxe Veranda Suite	
Superior Veranda Suite	
Classic Veranda Suite	

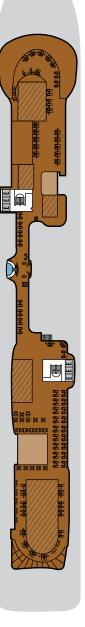
### **SPECIFICATIONS**

Crew
Officers International
Guests
Tonnage
Length 801 Feet / 244.2 Meters
Width
Speed
Passenger Decks
Connecting Suites $\ldots$ $\ldots$ $\ldots$ $\ldots$ $\uparrow$
3rd Guest Capacity 🔺
Wheelchair Accessible Suites $m{\xi}$
Veranda suites with bath & shower $\diamondsuit$
Built
Registry

Deck plans are for illustration purposes only and may be subject to change.

Suite diagrams shown are for illustration purposes only and may vary from actual square footage. Please refer to suite specifications for square footage.

Images are intended as a general reference. Features, materials, finishes and layout may be different than shown.



1 111

DECK 11 The Cliff Whirlpool

# SILVER RAY – Suite Diagrams

All suites feature:

• Butler service

• Plush bathrobes

- Refrigerator and bar setup stocked with your preferences
- Luxury bath amenities • Complimentary Wi-Fi

Plush slippers

Pillow menu

**OTIUM SUITE** Available as a one bedroom configuration

1324 SQ.FT. / 123 M<sup>2</sup> INCLUDING

• Large veranda with patio

furniture and floor-to-ceiling

• Living room with convertible

• Bathroom with double faucets

on large vanity, separate shower and whirlpool bath

• Twin beds or king-sized bed

• Custom-made luxury bed

• Walk-in wardrobe(s) with

• Two large flat-screen TVs

• Sound system with Bluetooth

sofa to accommodate an

additional quest

mattress

personal safe

Vanity table(s)

Writing desk(s)

connectivity

• Espresso machine

• Separate dining area

glass doors and private hot tub

VERANDA (431 SO.FT. / 40 M2)



## **OWNER'S SUITE**

Available as a one-bedroom configuration or as a twobedroom by adjoining with a Premium Veranda Suite



# **GRAND SUITE**

Available as a one-bedroom configuration or as a twobedroom by adjoining with a Classic Veranda Suite



## MASTER SUITE

Available as a one-bedroom configuration or as a twobedroom by adjoining with a Premium Veranda Suite or Classic Veranda Suite



## SIGNATURE SUITE

Available as a one bedroom configuration

700 SQ.FT. / 65 M<sup>2</sup> INCLUDING VERANDA

furniture and floor-to-ceiling

Living room with convertible

additional guest (Suites 6105, 7095, 8087, 9089)

• Bathroom with double faucets

on large vanity, separate shower and whirlpool bath

sofa to accommodate an

• Separate dining area

• Large veranda with patio

(172 SQ.FT. / 16 M<sup>2</sup>)

glass doors



# SILVER SUITE

Available as a one-bedroom configuration or as a twobedroom by adjoining with a Classic Veranda Suite

Two suites are available as a

wheelchair accessible suite.

Available as a one-bedroom configuration or as a twobedroom by adjoining with a Classic Veranda Suite

SUITE

ONE BEDROOM: 678 SQ.FT. / 63 M<sup>2</sup> INCLUDING VERANDA (118 SQ.FT. / 11 M<sup>2</sup>)

• Veranda with patio furniture

bedroom two has additional

veranda

shower

mattress

• Vanity table

• Writing desk

safe

and floor-to-ceiling glass doors;

TWO BEDROOM: 1033 SQ.FT. / 96 M<sup>2</sup> INCLUDING VERANDA (172 SQ.FT. / 16 M<sup>2</sup>)

- Veranda with patio furniture and floor-to-ceiling glass doors; bedroom two has additional veranda Living room with convertible sofa
- Living room with convertible sofa to accommodate an additional to accommodate an additional quest; bedroom two has additional quest; bedroom two has additional sitting area sitting area • Separate dining area
- Separate dining area • Bathroom with double faucets Bathroom with double faucets on large vanity, separate shower and whirlpool bath; bedroom on large vanity, separate shower and whirlpool bath; bedroom two has additional two has additional bathroom with bathroom with shower
- Wheelchair accessible suite has a bathroom with vanity and separate shower

• Custom-made luxury bed

• Walk-in wardrobe with personal

• Two large flat-screen TVs, plus

one additional flat-screen TV in

- Twin beds or king-sized bed; • Custom-made luxury bed bedroom two has additional mattress twin beds or aueen sized bed
  - Walk-in wardrobe with personal safe
  - Vanity table
  - Writing desk
  - Two large flat-screen TVs, plus one additional flat-screen TV in bedroom two
  - Sound system with Bluetooth
  - connectivity Espresso machine
- bedroom two • Sound system with Bluetooth connectivity
- Espresso machine





#### ONE BEDROOM: 1055 SQ.FT. / 98 M<sup>2</sup> INCLUDING VERANDA (172 SQ.FT. / 16 M<sup>2</sup>) TWO BEDROOM: 1412 SQ.FT. / 131 M<sup>2</sup> INCLUDING VERANDA (228 SQ.FT. / 21 M<sup>2</sup>)

- Large veranda with patio furniture and floor-to-ceiling glass doors; bedroom two has additional veranda
- Living room with convertible sofa to accommodate an additional guest; bedroom two has additional sitting area
- Separate dining area
- Bathroom with double faucets on large vanity, separate shower and whirlpool bath; bedroom two has additional bathroom with shower
- Twin beds or king-sized bed; bedroom two has additional twin beds or queen sized bed • Custom-made luxury bed mattress
- Walk-in wardrobe(s) with personal safe
- Vanity table(s)
- Writing desk(s)
- Two large flat-screen TVs, plus one additional flat-screen TV in
- bedroom two Sound system with Bluetooth connectivity
- Espresso machine

- INCLUDING VERANDA (140 SQ.FT. / 13 M<sup>2</sup>) TWO BEDROOM: 1272 SQ.FT. / 118 M<sup>2</sup> INCLUDING VERANDA (196 SQ.FT. / 18 M<sup>2</sup>)
- Large veranda with patio furniture and floor-to-ceiling glass doors; bedroom two has additional veranda
- Living room with convertible sofa to accommodate an additional guest; bedroom two has additional sitting area
- Separate dining area • Bathroom with double faucets on large vanity, separate shower and whirlpool bath; bedroom two has additional bathroom with shower
- Twin beds or king-sized bed; bedroom two has additional twin beds or queen sized bed • Custom-made luxury bed
- mattress • Walk-in wardrobe(s) with
- personal safe Vanity table(s)
- Writing desk(s)
- - bedroom two • Sound system with Bluetooth connectivity
    - Espresso machine

- ONE BEDROOM: 915 SQ.FT. / 85 M<sup>2</sup> VERANDA (233-330 SQ.FT / 22-31 M<sup>2</sup>) TWO BEDROOM: 1078-1183 SO.FT. / 100-110 M<sup>2</sup> INCLUDING VERANDA (286-383 SQ.FT. / 27-36 M<sup>2</sup>)
  - Large veranda with patio furniture and floor-to-ceiling glass doors ; bedroom two has additional veranda

ONE BEDROOM. ONE BEDROOM 721-826 SQ.FT. / 67-77 M<sup>2</sup> INCLUDING

- Living room with convertible sofa to accommodate an additional quest; bedroom two has additional sitting area
- Separate dining area • Bathroom with double faucets
- on large vanity, separate shower and whirlpool bath: bedroom two has additional bathroom with shower • Twin beds or king-sized bed;
- bedroom two has additional twin beds or queen sized bed • Custom-made luxury bed
- mattress • Walk-in wardrobe(s) with
- personal safe Vanity table(s)
- Writing desk(s)
- Two large flat-screen TVs, plus one additional flat-screen TV in bedroom two
- Sound system with Bluetooth connectivity
- Espresso machine









- Twin beds or king-sized bed • Custom-made luxury bed mattress • Walk-in wardrobe(s) with personal safe
  - Vanity table(s)
    - Writing desk(s)
  - Two large flat-screen TVs Sound system with Bluetooth
  - connectivity • Espresso machine

• Two large flat-screen TVs, plus one additional flat-screen TV in

- Umbrella
- Hair dryer
- Wall mounted USB-C mobile device chargers



JUNIOR GRAND



PREMIUM MEDALLION SUITE / MEDALLION SUITE

Available as a one bedroom configuration

- Interactive Media Library
- Direct-dial telephone(s) • Champagne on arrival

### PREMIUM VERANDA DELUXE VERANDA/ **SUPERIOR VERANDA CLASSIC VERANDA**

Available as a one-bedroom configuration

Four Premium Veranda Suites are available as a wheelchair accessible suite.

#### ONE BEDROOM: 581-624 SQ.FT. / 54-58 M<sup>2</sup> INCLUDING VERANDA (65 SQ.FT / 6 M<sup>2</sup>)

TWO BEDROOM: 936 - 980 SQ.FT. / 87 -91 M<sup>2</sup> INCLUDING VERANDA (118 SQ.FT. / 11 M<sup>2</sup>)

• Twin beds or king-sized bed; bedroom two has additional twin beds or aueen sized bed

#### 527 SO.FT. / 49 M<sup>2</sup> INCLUDING VERANDA (86 SQ.FT. / 8 M<sup>2</sup>)

- Veranda with patio furniture
- Living room with convertible sofa to accommodate an additional guest
- Bathroom with double faucets on large vanity, separate shower and full-sized bath
- Twin beds or king-sized bed
- Custom-made luxury bed mattress
- safe

- Sound system with Bluetooth connectivity
- Espresso machine

#### 357 SQ.FT. / 33 M<sup>2</sup> INCLUDING VERANDA (53 SO.FT. / 5 M<sup>2</sup>)

- Veranda with patio furniture and floor-to-ceiling glass doors
- Sitting area
- Twin beds or queen-sized bed
- Bathroom with double faucets on large vanity, separate shower or full-sized bath and separate shower
- Wheelchair accessible suite has a bathroom with vanity and separate shower
- Custom-made luxury bed mattress
- Walk-in wardrobe with personal safe
- Vanity table
- Writing desk
- One large flat-screen TV

Suite diagrams are for illustration purposes only. Features materials finishes and lavout may differ from shown and subject to change. Sizes are not to scale





and floor-to-ceiling glass doors

- Walk-in wardrobe with personal
- Vanity table
- Writing desk
- Two large flat-screen TVs